

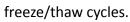
Fluorophore

Product Data Sheet

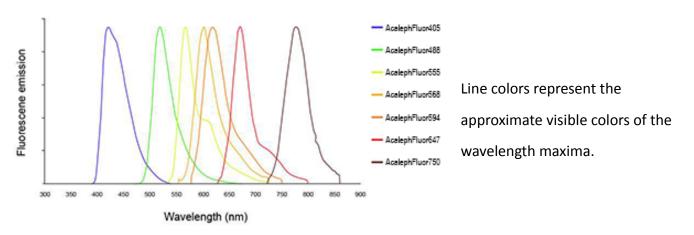
Anti-His-tag Antibody-AcalephFluor594 labled

Catalog #	Source	Reactivity	Applications	
CSA5007	Mouse	N/A	WB, IF, FC	
Description	Mous	Mouse monoclonal antibody to His-tag-AcalephFluor594 labled		
Immunogen	KLH-conjugated synthetic peptide encompassing a sequence of His-tag.			
Purification	The antibody was isolated from antisera by immunoaffinity chromatography using			
	antig	antigens coupled to agarose beads.		
Specificity	Recog	Recognizes C-terminal, internal, and N-terminal His-tag fusion proteins.		
Clonality	Mono	Monoclonal		
Conjugation	Acale	AcalephFluor594		
Form	1 mg	1 mg/ml. Liquid in 0.01M Phosphate Buffered Saline, pH 7.2, containing 1% BSA,		
	50% {	glycerol, 0.02% Sodiu	ım Azide	
Dilution	WB (1/2000 - 1/5000), IF (1	/500 - 1/2000), FC (1/1000 - 1/4000)	

Storage/Stability Shipped at 4°C. Upon delivery aliquot and store at -20°C for one year. Avoid

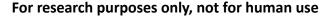


Ex/Em = 590/617 nm



Application key: E- ELISA, WB- Western blot, IH- Immunohistochemistry, IF- Immunofluorescence, FC- Flow cytometry, IC- Immunocytochemistry, IP- Immunoprecipitation, ChIP- Chromatin Immunoprecipitation, EMSA- Electrophoretic Mobility Shift Assay, BL- Blocking, SE- Sandwich ELISA, CBE- Cell-based ELISA, RNAi- RNA interference Species reactivity key: H- Human, M- Mouse, R- Rat, B- Bovine, C- Chicken, D- Dog, G- Goat, Mk- Monkey, P- Pig, Rb-Rabbit, S- Sheep, Z- Zebrafish

COHESION BIOSCIENCES LIMITED





Product Data Sheet

Application key: E- ELISA, WB- Western blot, IH- Immunohistochemistry, IF- Immunofluorescence, FC- Flow cytometry, IC-Immunocytochemistry, IP- Immunoprecipitation, ChIP- Chromatin Immunoprecipitation, EMSA- Electrophoretic Mobility Shift Assay, BL- Blocking, SE- Sandwich ELISA, CBE- Cell-based ELISA, RNAi- RNA interference Species reactivity key: H- Human, M- Mouse, R- Rat, B- Bovine, C- Chicken, D- Dog, G- Goat, Mk- Monkey, P- Pig, Rb-Rabbit, S- Sheep, Z- Zebrafish

COHESION BIOSCIENCES LIMITED